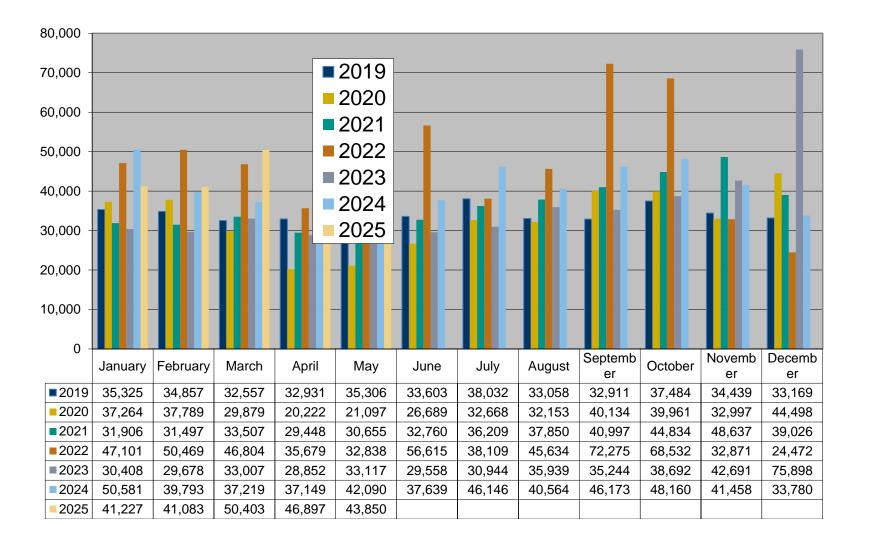


MRSO Update

James Long 2nd July 2025



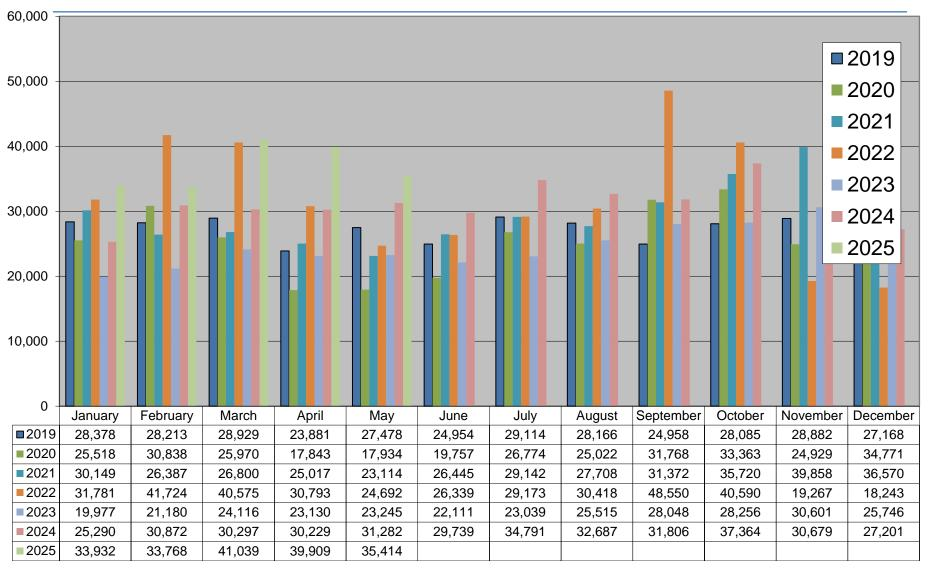
1. Market Message 010





Market Message 105L







•Review older (>3 months) switches monthly

•Suppliers notified of individual switches outstanding and reason

•Switch outstanding for energisation or Token Meter removal will not time-out

•MRSO contact scheduling centre to reschedule or contact supplier to submit cancellation

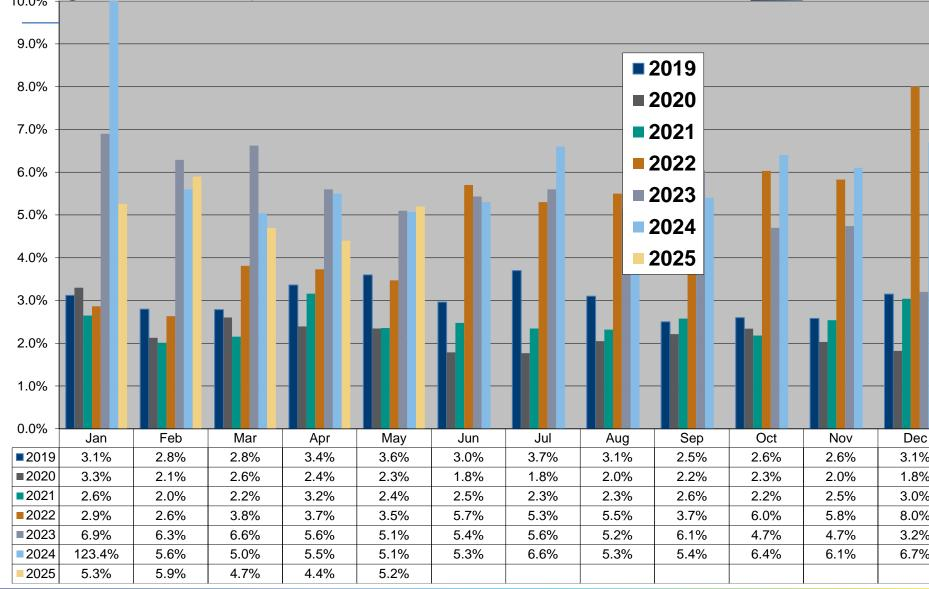
• 10 switches held due to an existing Open Service Order

Mar 2021	2
Apr 2022	1
Aug 2022	1
Nov 2022	3
Dec 2022	3
Mar 2023	4
Apr 2023	1
May 2023	3
Jun 2023	1
Jul 2023	1
Sept 2023	2



Month	Explicit CoLE	Inferred CoLE	Total CoLE	Total 010	% Explicit CoLE	% Total CoLE
Feb-25	16,493	7,067	23,560	41,083	40%	57%
Mar-25	18,858	8,500	27,358	50,403	37%	54%
Apr-25	16,425	8,498	24,923	46,897	35%	53%
May-25	13,580	8,665	22,245	43,850	31%	51%

Registration Rejections %



ES3

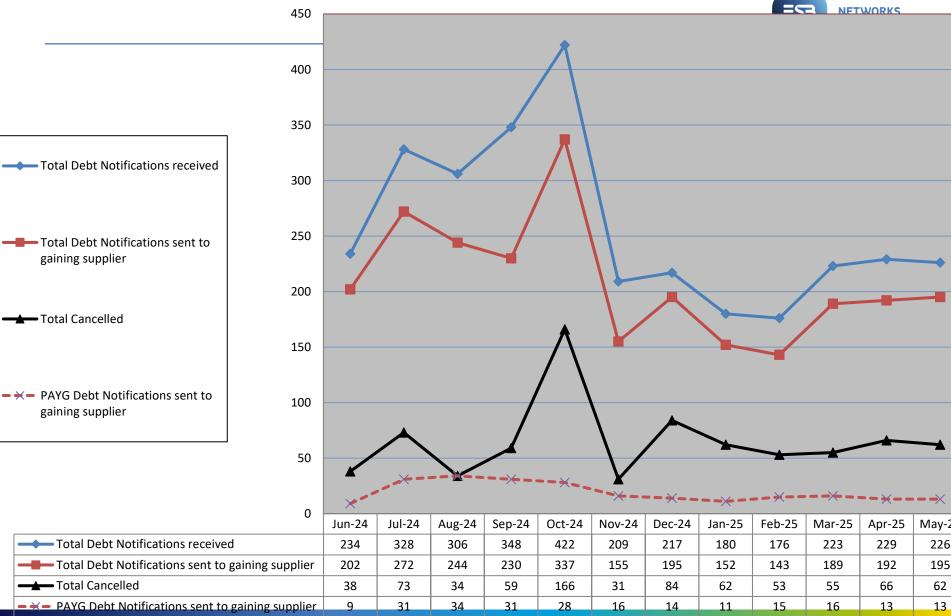
NETWORKS

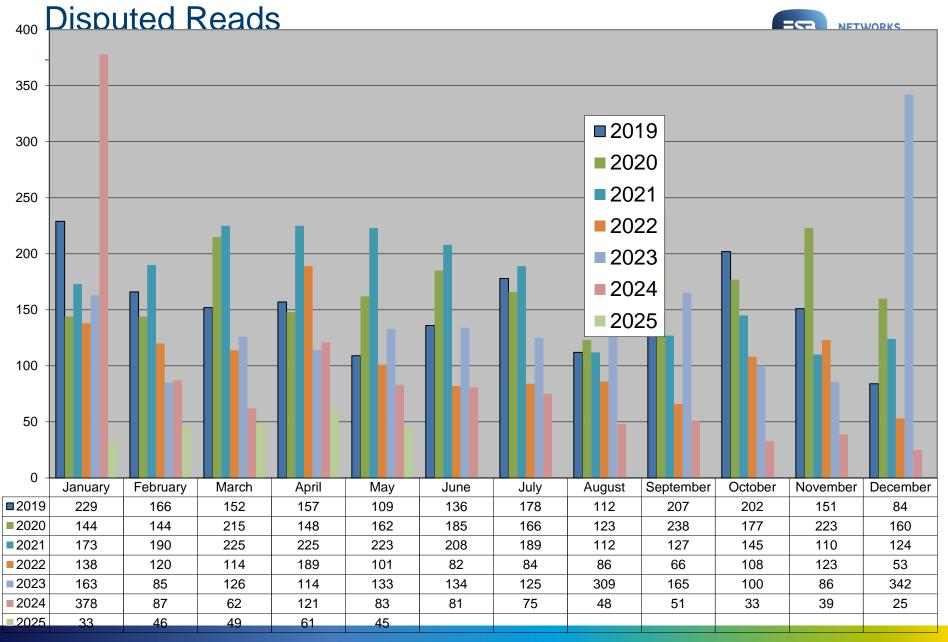


	Mar - 25	Apr - 25	May - 25
Total Debt Notifications received (012)	223 (18)	229 (15)	226 (13)
Total Debt Notifications not forwarded for reason implied or explicit CoLE, timeout, etc.	34 (2)	37 <mark>(2)</mark>	31 (0)
Total Debt Notifications sent to gaining supplier (112)	189 <mark>(16)</mark>	192 (13)	195 (13)
Total not cancelled	134 (15)	126 (10)	133 <mark>(11)</mark>
Total cancelled	55 <mark>(1)</mark>	66 <mark>(3)</mark>	62 (2)
Total Debt Notifications sent to gaining supplier as % of total COS	0.38%	0.41%	0.45%

Figures in brackets represent situations where an ESB Networks PAYG meter is installed.

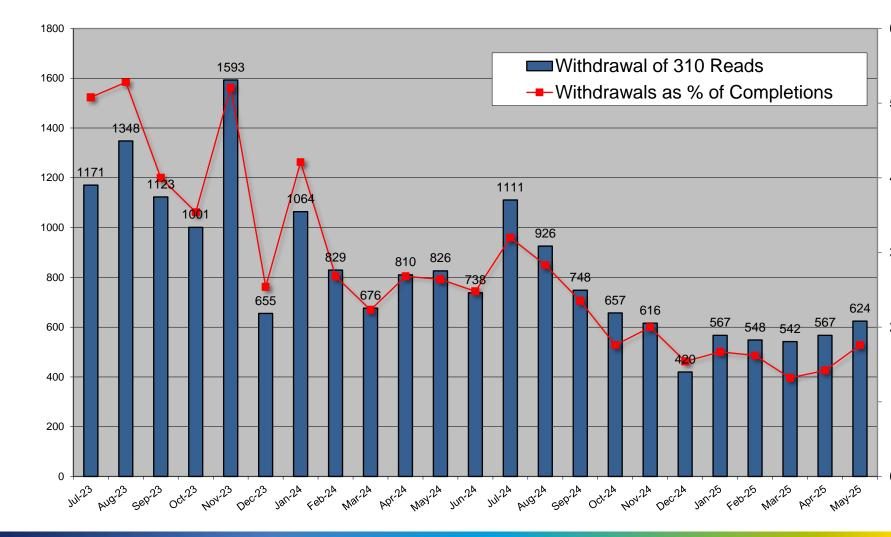
Debt Flagging





Total Withdrawal of 310 reads for all Suppliers





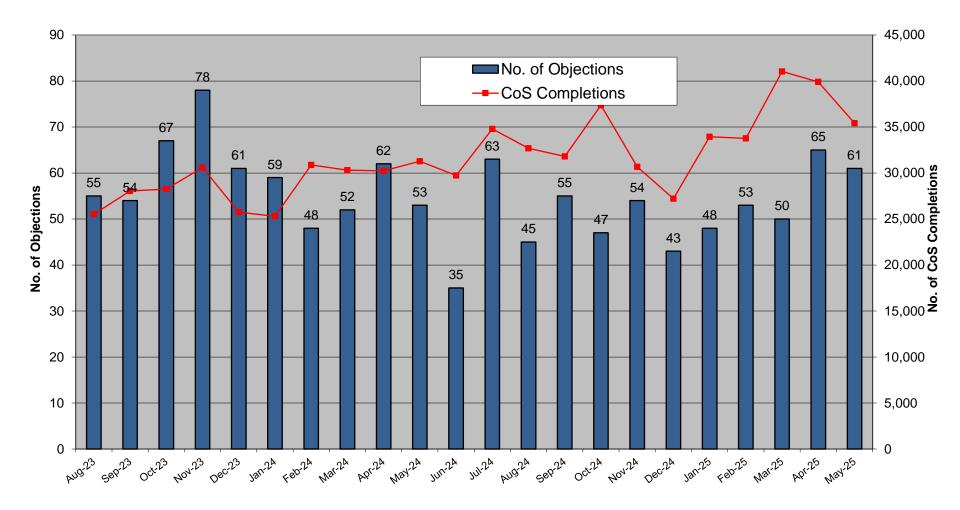
Objections – Erroneous Transfer



	Mar - 25	Apr - 25	May - 25
No. of Objections	50	65	61
Cancellations from Objections	6	8	6
Objection emails to MRSO	3	3	13
Reasons:			
Uncontactable by phone	1		7
Written communication	2	1	4
COS confirmed		2	2
Other			
Escalation emails	6	8	7

Objections – Erroneous Transfer







MCC 12 - New Smart HH

Total to date - **475,770**

MCC 16 – New Smart Day / Night / Peak

Total to date – **65,727**