

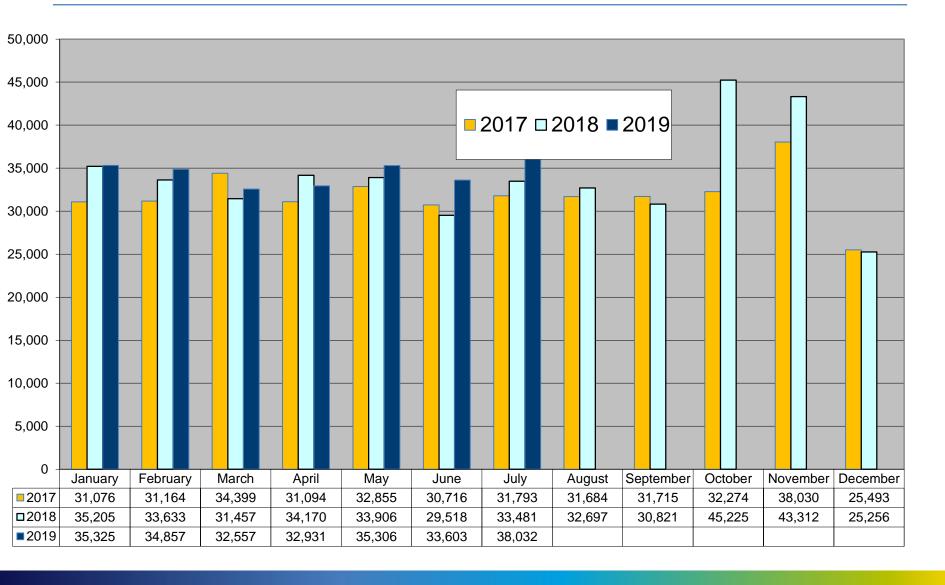
MRSO Update

James Long

13th Sept 2019

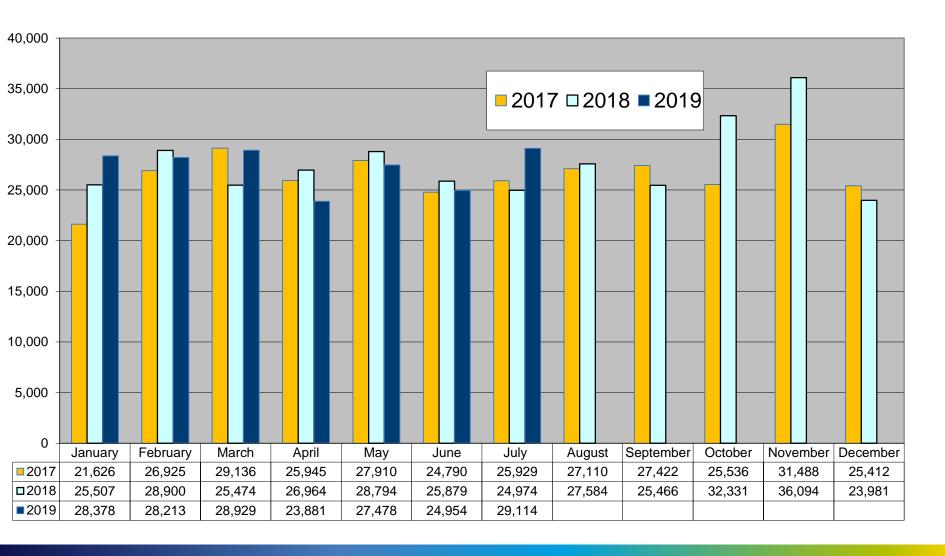
Market Message 010





Market Message 105L





COS in-progress 31st August 2019–11,018



- •Review older (>3 months) switches monthly
- •Suppliers notified of individual switches outstanding and reason
- Switch outstanding for energisation or Token Meter removal will not time-out
- •MRSO contact scheduling centre to reschedule or contact supplier to submit cancellation
- Twenty six switches held due to an existing Open Service Order

Aug 2018	4
Sept 2018	2
Oct 2018	3
Nov 2018	4
Dec 2018	2
Jan 2019	3
Feb 2019	5

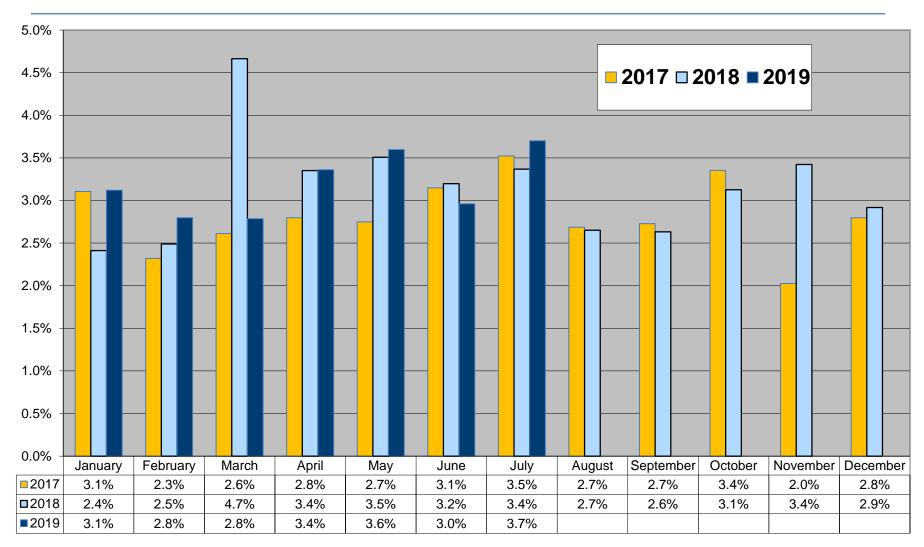
COS and **CoLE**



Month	Explicit CoLE	Inferred CoLE	Total CoLE	Total 010	% Explicit CoLE	% Total CoLE
May - 19	7,962	7,572	15,534	35,306	23%	44%
Jun -19	7,027	6,407	13,434	33,603	21%	40%
Jul - 19	11,301	7,657	18,958	38,032	30%	50%

Registration Rejections %





Debt Flagging

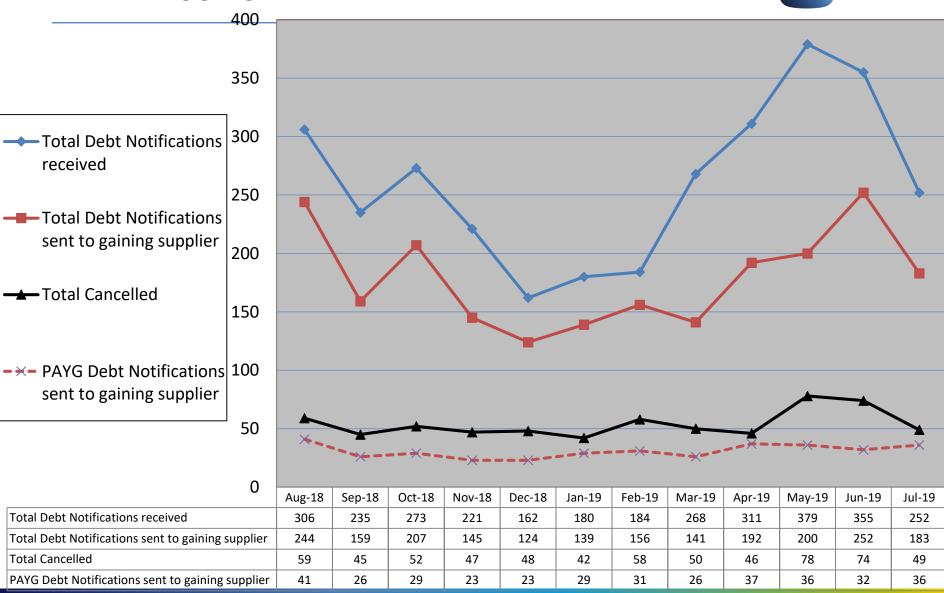


	May-19	Jun-19	Jul-19
Total Debt Notifications received (012)	379 (38)	355 (43)	252 (43)
Total Debt Notifications not forwarded for reason implied or explicit CoLE, timeout, etc.	179 (2)	103 (11)	69 (7)
Total Debt Notifications sent to gaining supplier (112)	200 (36)	252 (32)	183 (36)
Total not cancelled	122 (31)	178 (21)	134 (29)
Total cancelled	78 (5)	74 (11)	49 (7)
Total Debt Notifications sent to gaining supplier as % of total COS	0.7%	1.0%	0.6%

Figures in brackets represent situations where an ESB Networks PAYG meter is installed.

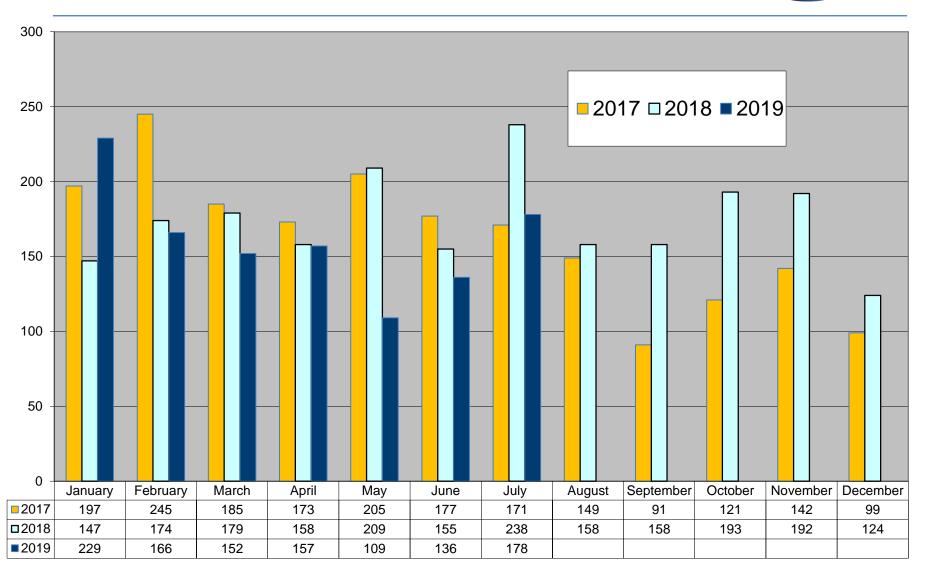
Debt Flagging





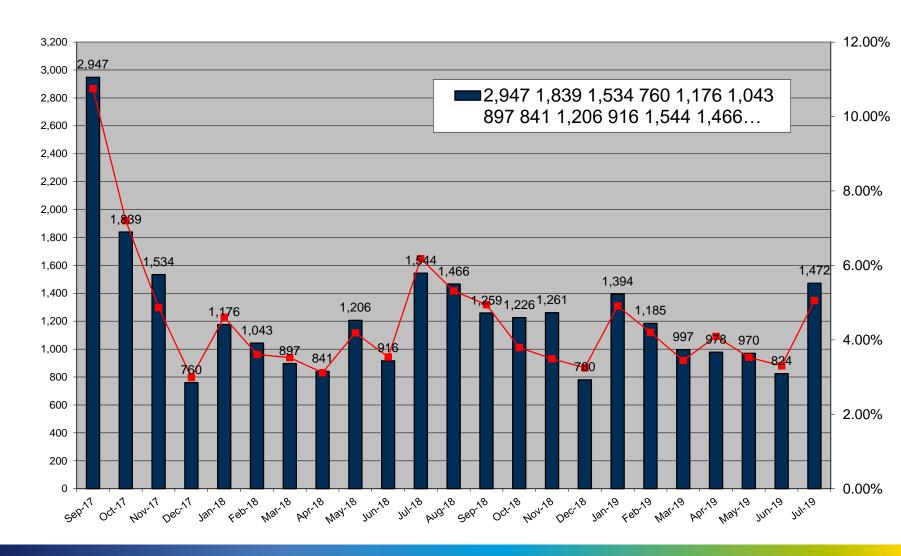
Disputed Reads





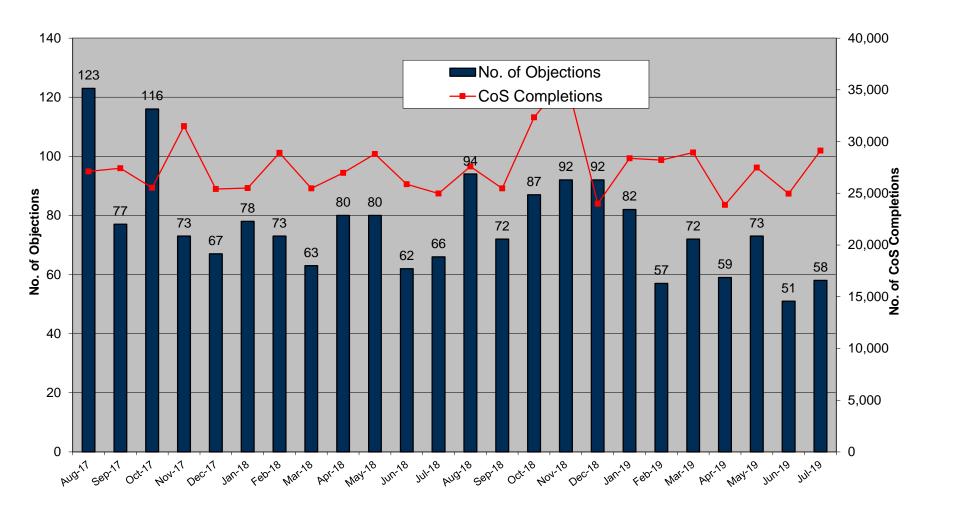
Total Withdrawal of 310 reads for all Suppliers





Objections – Erroneous Transfer





Objections – Erroneous Transfer



	May -19	Jun -19	Jul -19
No. of Objections	73	51	58
Cancellations from Objections	47	25	28
Objection emails to MRSO	8	9	7
Reasons:			
Uncontactable by phone			1
Written communication	1	1	
COS confirmed	7	7	6
Other		1	
Escalation emails	3	6	3