

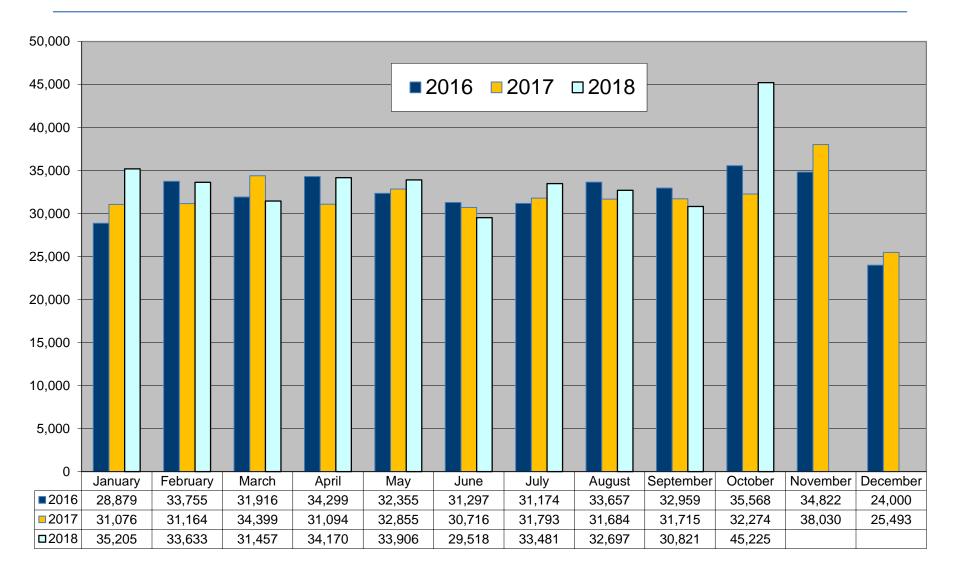
MRSO Update

Gerry Halligan

13th November 2018

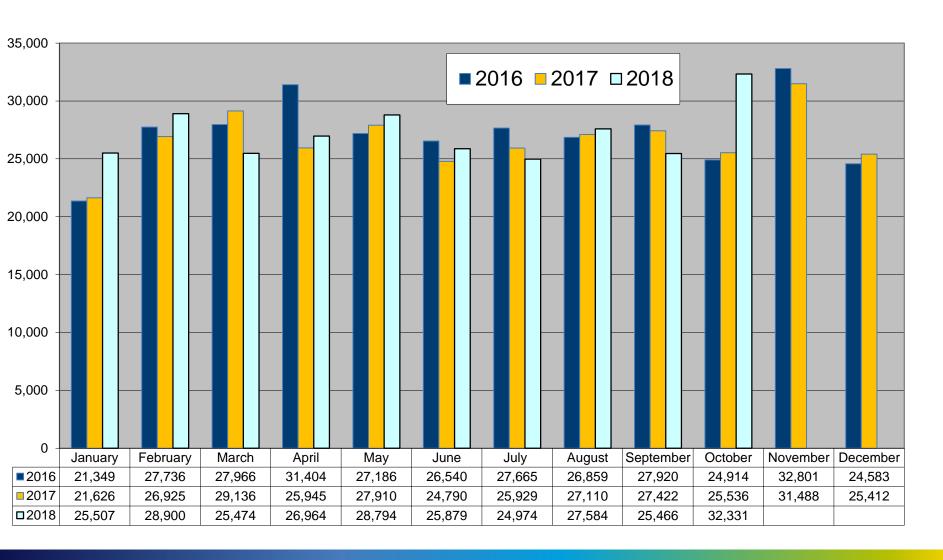
Market Message 010





Market Message 105L





COS in-progress 6th November 2018 – 11,605



- •Review older (>3 months) switches monthly
- •Suppliers notified of individual switches outstanding and reason
- •Switch outstanding for energisation or Token Meter removal will not time-out
- •MRSO contact scheduling centre to reschedule or contact supplier to submit cancellation
- Forty one (41) switches held due to an existing Open Service Order

Apr 2018	3
May 2018	2
Jun 2018	2
Jul 2018	6
Aug 2018	19

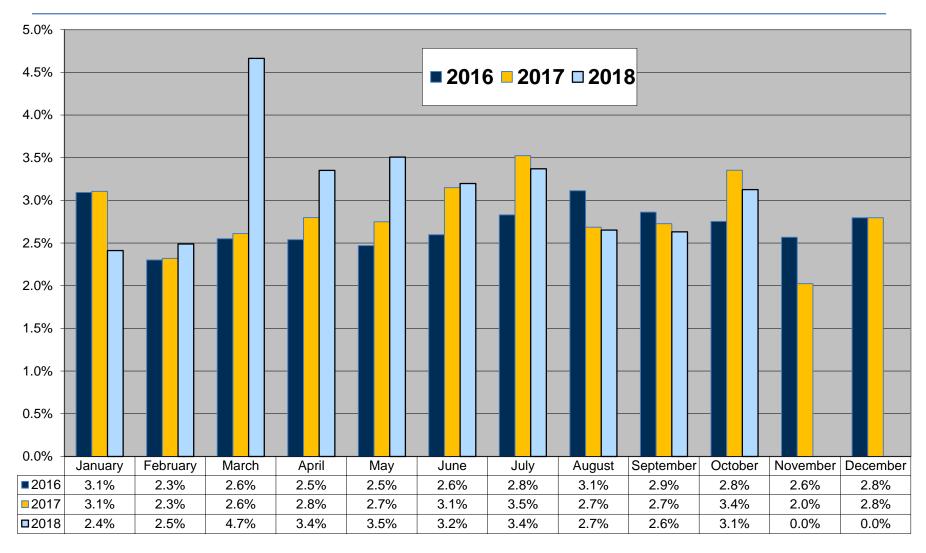
COS and **CoLE**



Month	Explicit CoLE	Inferred CoLE	Total CoLE	Total 010	% Explicit CoLE	% Total CoLE
Aug-18	5,585	8,974	14,559	32,697	17%	45%
Sep-18	5,780	7,979	13,759	30,821	19%	45%
Oct-18	6,403	10,494	16,897	45,225	14%	37%

Registration Rejections %





Debt Flagging

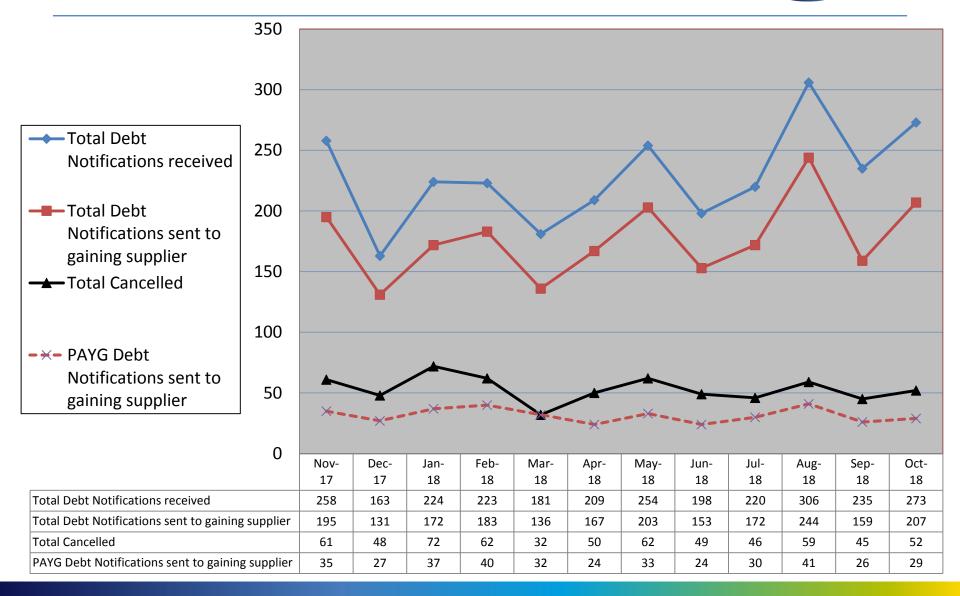


	Aug-18	Sep-18	Oct-18
Total Debt Notifications received (012)	306 (46)	235 (29)	273 (30)
Total Debt Notifications not forwarded for reason implied or explicit CoLE, timeout, etc.	62 (5)	76 (3)	66 (1)
Total Debt Notifications sent to gaining supplier (112)	244 (41)	159 (26)	207 (29)
Total not cancelled	185 (28)	114 (22)	155 (25)
Total cancelled	59 (13)	45 (4)	52 (4)
Total Debt Notifications sent to gaining supplier as % of total COS	0.9%	0.6%	0.6%

Figures in brackets represent situations where an ESB Networks PAYG meter is installed.

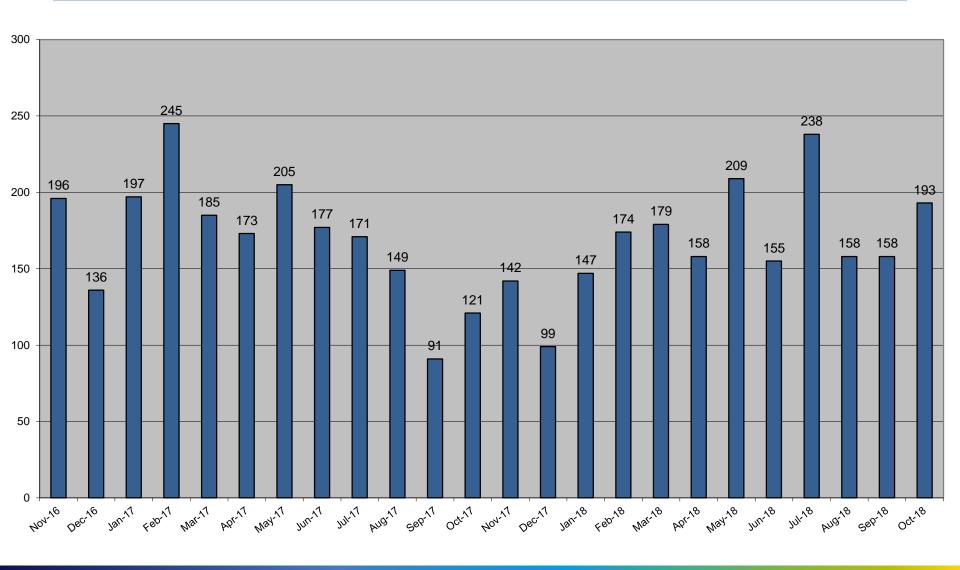
Debt Flagging





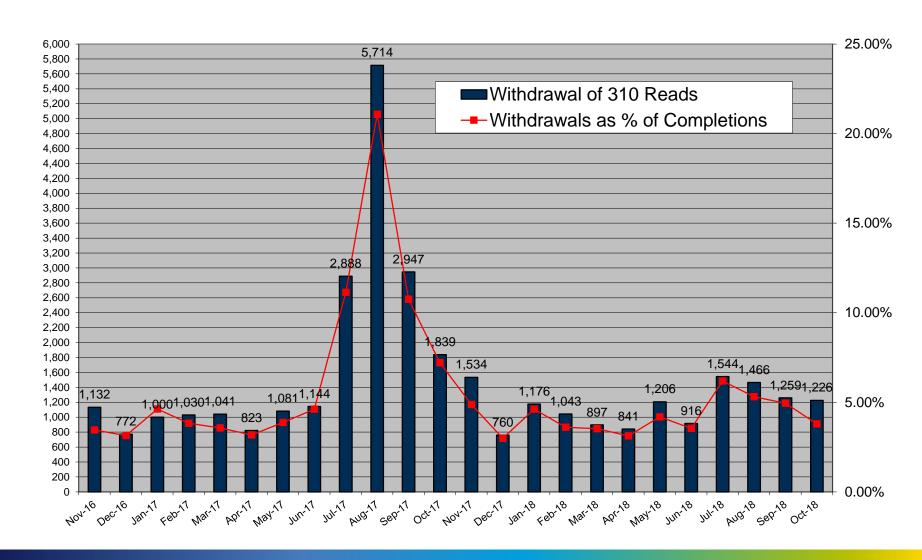
Disputed Reads





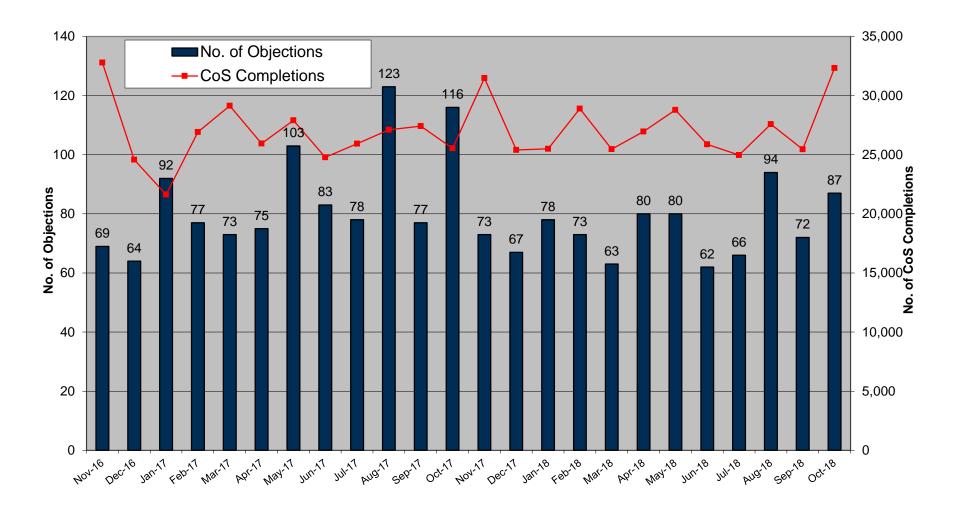
Total Withdrawal of 310 reads for all Suppliers





Objections – Erroneous Transfer





Objections – Erroneous Transfer



	Aug-18	Sep-18	Oct-18
No. of Objections	94	72	87
Cancellations from Objections	61	51	68
Objection emails to MRSO	12	14	12
Reasons:			
Uncontactable by phone	3	1	5
Written communication	-	-	1
COS confirmed	8	10	6
Other	1	3	-
Escalation emails	5	5	4

Eircode used in A1 & A2 address



